IEC Appliance Inlet C14 with Filter, Line Switch 1- or 2-pole, PCB Mounting





Description

- Panel mount :

Screw-on mounting on PCB rear-side

- 3 Functions:

Appliance Inlet Protection class I , Line Switch 1- or 2-pole , Line filter in standard and medical version

- For PCB mounting

See below:

Approvals and Compliances

Characteristics

- Ultra-compact design
- All single elements are already wired
- Line switch non-illuminated or illuminated
- With EMC-shield
- Especially suitable for use in switching power supplies Ideal for application with high transient loads
- For applications according IEC/UL 62368-1 we recommend variants with bleed resistor Suitable for use in medical equipment according to IEC/UL 60601-1 (1 MOOP, 1 MOPP)

Other versions on request

- Fixing on PCB with self-tapping screws 3 mm or pre-inserted nuts M3
- Other rocker marking
- Illuminated green
- Medical Version (M80)
- Capacitance CX1

References

Alternative: version without line filter DC21 Alternative: Standard version DC21

Weblinks

pdf data sheet, html datasheet, General Product Information, Approvals, Distributor-Stock-Check, Accessories, Detailed request for product

Newly available variants corresponding to V-Lock mating cordset. The connector is equipped with a notch intended for use with the latching cordset. The cord latching system prevents against accidental removal of the cordset.

Technical Data

1 - 10 A @ Ta 40 °C / 250 VAC; 50 Hz
1 - 10 A @ Ta 40 °C / 250 VAC; 60 Hz
standard < 0.5 mA (250 V / 60 Hz) medical < 5 µA (250 V / 60 Hz)
> 1.7 kVDC between L-N > 2.7 kVDC between L/N-PE Test voltage (2 sec)
-25 °C to 85 °C
25/085/21 acc. to IEC 60068-1
front side IP40 acc. to IEC 60529
Suitable for appliances with protection class I acc. to IEC 61140
For PCB mounting: Ground terminal: Quick connect terminals 6.3 x 0.8 mm angled to pin axis
Screw: max 4 mm Mounting screw torque max 0.5 Nm
Thermoplastic, black, UL 94V-0

Appliance inlet/-outlet	C14 acc. to IEC 60320-1, UL 498 CSA C22.2 no. 42 (for cold conditions) pin-temperature 70 °C, 10 A, Protection Class I
Line Switch	Rocker switch 1-/2-pole, non-illuminated or illuminated red, acc. to IEC 61058-1 Technical Details
Line Filter	Standard and Medical Version, IEC 60939, UL 60939-3, CSA C22.2 no. 8 Technical Details
MTBF	> 2'100'000 h acc. to MIL-HB-217 F
•	

Approvals and Compliances

Detailed information on product approvals, code requirements, usage instructions and detailed test conditions can be looked up in Details about Approvals

SCHURTER products are designed for use in industrial environments. They have approvals from independent testing bodies according to national and international standards. Products with specific characteristics and requirements such as required in the automotive sector according to IATF 16949, medical technology according to ISO 13485 or in the aerospace industry can be offered exclusively with customer-specific, individual agreements by SCHURTER.

Approvals

The approval mark is used by the testing authorities to certify compliance with the safety requirements placed on electronic products. Approval Reference Type: DC22

Approval Logo	Certificates	Certification Body	Description
10	VDE Approvals	VDE	Certificate Number: 40001522
c FU °us	UL Approvals	UL	UR File Number: E495089

Product standards

Product standards that are referenced

Organization	Design	Standard	Description
<u>IEC</u>	Designed according to	IEC 60320-1	Appliance couplers for household and similar general purposes
<u>IEC</u>	Designed according to	IEC 60939	Passive filters for suppressing electromagnetic interference
<u>IEC</u>	Designed according to	IEC 61058-1	Switches for appliances. Part 1. General requirements
(UL)	Designed according to	UL 498	Standard for Attachment Plugs and Receptacles
(UL)	Designed according to	UL 60939-3	Passive filters for suppressing electromagnetic interference
CSA Group	Designed according to	CSA C22.2 no. 42	General Use Receptacles, Attachment Plugs, and Similar Wiring Devices
CSA Group	Designed according to	CSA C22.2 no. 8	Electromagnetic interference (EMI) filters

Application standards

Application standards where the product can be used

Organization	Design	Standard	Description
<u>IEC</u>	Suitable for applications acc.	IEC/UL 62368-1	Audio/video, information and communication technology equipment - Part 1: Safety requirements
<u>IEC</u>	Suitable for applications acc.	IEC 60601-1	Medical electrical equipment - Part 1: General requirements for basic safety and essential performance

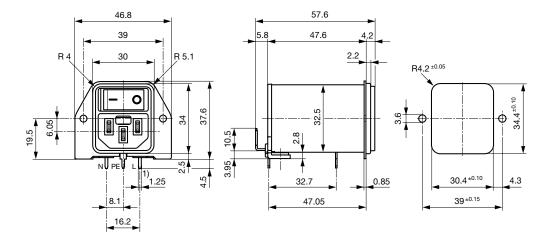
Compliances

The product complies with following Guide Lines

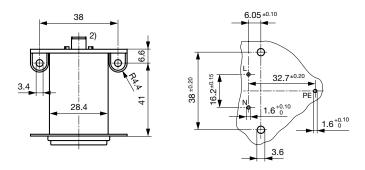
Identification	Details	Initiator	Description
C€	CE declaration of conformity	SCHURTER AG	The CE marking declares that the product complies with the applicable requirements laid down in the harmonisation of Community legislation on its affixing in accordance with EU Regulation 765/2008.
UK CA	UKCA declaration of conformity	SCHURTER AG	The UKCA marking declares that the product complies with the applicable requirements laid down in the British Amendment of Regulation (EC) 765/2008.
RoHS	RoHS	SCHURTER AG	Directive RoHS 2011/65/EU, Amendment (EU) 2015/863
©	China RoHS	SCHURTER AG	The law SJ / T 11363-2006 (China RoHS) has been in force since 1 March 2007. It is similar to the EU directive RoHS.
REACH	REACH	SCHURTER AG	On 1 June 2007, Regulation (EC) No 1907/2006 on the Registration, Evaluation, Authorization and Restriction of Chemicals 1 (abbreviated as "REACH") entered into force.
V -Lock		SCHURTER AG	V-Lock system are based on a matching plug-dose combination. The connector is equipped with a notch intended for use with the latching cordset. The cord latching system prevents against accidental removal of the cordset.
2000	Medical Equipment	SCHURTER AG	Suitable for use in medical equipment according to IEC/UL 60601-1 (1 MOOP, 1 MOPP)

Dimension [mm]

Screw-on mounting



1) all pins



2) PE additionally as quick-connect terminal 6.3 x 0.8

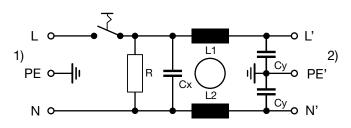
Technical Data of Filter-Components

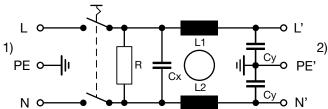
Rated Current [A]	Filter-Type	Inductances L [mH]	Capacitance CX [nF]	Capacitance CY [nF]	R [MΩ]
1	Standard version	2 x 10	100	2.2	1
2	Standard version	2 x 4	100	2.2	1
4	Standard version	2 x 1.5	100	2.2	1
6	Standard version	2 x 0.8	100	2.2	1
10	Standard version	2 x 0.3	100	2.2	1
1	Medical Version (M5)	2 x 10	100	-	1
2	Medical Version (M5)	2 x 4	100	-	1
4	Medical Version (M5)	2 x 1.5	100	-	1
6	Medical Version (M5)	2 x 0.8	100	-	1
10	Medical Version (M5)	2 x 0.3	100	-	1

Diagrams

Standard filter 1-pole

Standard filter 2-pole





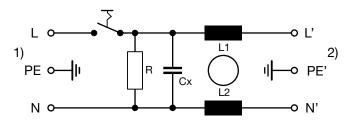
1) Line

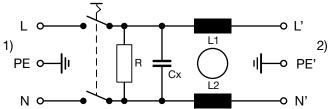
2) Load

1) Line 2) Load

Medical filter 1-pole (M5)

Medical Version (M5) 2-pole





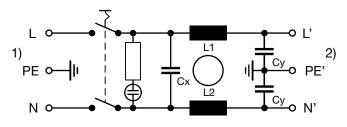
1) Line 2) Load

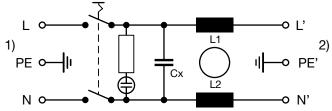
illuminated

Standard filter 2-pole

1) Line 2) Load

Medical Filter 2-pole (M5) illuminated





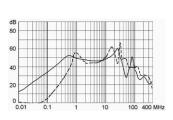
--- 50Ω differential mode

1) Line 2) Load 1) Line 2) Load

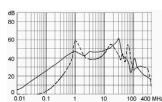
Attenuation Loss

Standard version

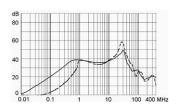
1 A



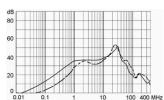
2 A



4 A

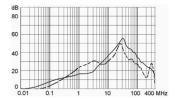


6 A



 50Ω common mode


10 A



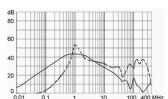
Medical version (M5)

1 A

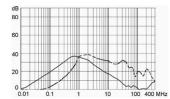
dB 80



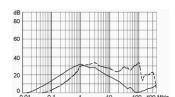
2 A



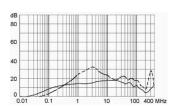
4 A



6 A



10 A



All Variants

Rated current	Filter-Type	Line Switch	Illumination	Color	Weight [g]	V-Lock	Order Number
1	Standard version	1-pole		-	67 g	•	DC22.1111.111
2	Standard version	1-pole		-	67 g	•	DC22.2111.111
4	Standard version	1-pole		-	67 g	•	DC22.4111.111
6	Standard version	1-pole		-	67 g	•	DC22.6111.111
10	Standard version	1-pole		-	67 g	•	DC22.9111.111
1	Standard version	2-pole		-	67 g	•	DC22.1121.111
2	Standard version	2-pole		-	67 g	•	DC22.2121.111
4	Standard version	2-pole		-	67 g	•	DC22.4121.111
6	Standard version	2-pole		-	67 g	•	DC22.6121.111
10	Standard version	2-pole		-	67 g	•	DC22.9121.111
1	Standard version	2-pole	•	red	67 g	•	DC22.1123.111
2	Standard version	2-pole	•	red	67 g	•	DC22.2123.111
4	Standard version	2-pole	•	red	67 g	•	DC22.4123.111
6	Standard version	2-pole	•	red	67 g	•	DC22.6123.111
10	Standard version	2-pole	•	red	67 g	•	DC22.9123.111
1	Medical Version (M5)	2-pole		-	67 g	•	DC22.1221.111
2	Medical Version (M5)	2-pole		-	67 g	•	DC22.2221.111
4	Medical Version (M5)	2-pole		-	67 g	•	DC22.4221.111
6	Medical Version (M5)	2-pole		-	67 g	•	DC22.6221.111
10	Medical Version (M5)	2-pole		-	67 g	•	DC22.9221.111
1	Medical Version (M5)	2-pole	•	red	67 g	•	DC22.1223.111
2	Medical Version (M5)	2-pole	•	red	67 g	•	DC22.2223.111
4	Medical Version (M5)	2-pole	•	red	67 g	•	DC22.4223.111
6	Medical Version (M5)	2-pole	•	red	67 g	•	DC22.6223.111
10	Medical Version (M5)	2-pole	•	red	67 g	•	DC22.9223.111

Availability for all products can be searched real-time: https://www.schurter.com/en/info-center/support-tools/stock-check-distributors

Packaging unit

10 Pcs

Accessories

Description



Cord_retaining_kits
Cord retaining strain relief

4700.0008 Flat head, H

Mating Outlets/Connectors

Category / Description

Appliance Outlet Overview complete

4787, Mounting: Screw-on mounting, Appliance Outlet: IEC Solder terminals, 10 A, Suitable for appliances with protection class I	4787
4788, Mounting: Snap-in version, Appliance Outlet: IEC Solder / Quick Connect, 10 A, Suitable for appliances with protection class I	4788
IEC Appliance Outlet F or H, Screw-on Mounting, Front Side, Solder, PCB or Quick-connect Terminal	5091

Connector Overview complete



4782 Mounting: Power Cord, 3 x 1 mm 2 / 3 x 18 AWG, Cable, Connector: IEC C13	4782
4785 Mounting: Power Cord, 3 x 1 mm ² / 3 x 18 AWG, Cable, Connector: IEC C13	4785
4300-06 Mounting: Power Cord, 3 x 1 mm² / 3 x 18 AWG, Cable, Connector: IEC C13	4300-06
4781 Mounting: Power Cord, Cable, Connector: IEC C15	4781
4784 Mounting: Power Cord, 3 x 1 mm ² / 3 x 18 AWG, Cable, Connector: IEC C15	4784

Mating Outlets/Connectors shuttered



Connector Overview complete

4783 Mounting: Power Cord, 3 x 1 mm ² / 3 x 18 AWG, Cable, Connector: IEC C13	4783
--	------



Power Cord Overview complete

EMC Products

VAC13KS, Overview, V-Lock cord retaining, diverse Connector IEC C13, diverse, black	VAC13KS